


Important notice



Certain statements in this Presentation constitute "forward-looking statements", including forward-looking financial information. Such forward-looking statements and financial information involve known and unknown risks, uncertainties and other factors which may cause the actual results, performance or achievements of F&NL, or industry results, to be materially different from any future results, performance or achievements expressed or implied by such forward-looking statements and financial information. Such forward-looking statements and financial information are based on numerous assumptions regarding F&NL's present and future business strategies and the environment in which F&NL will operate in the future. Because these statements and financial information reflect F&NL's current views concerning future events, these statements and financial information necessarily involve risks, uncertainties and assumptions. Actual future performance could differ materially from these forward-looking statements and financial information.

F&NL expressly disclaims any obligation or undertaking to release publicly any updates or revisions to any forward-looking statement or financial information contained in this Presentation to reflect any change in F&NL's expectations with regard thereto or any change in events, conditions or circumstances on which any such statement or information is based, subject to compliance with all applicable laws and regulations and/or the rules of the SGX-ST and/or any other regulatory or supervisory body or agency.

This Presentation includes market and industry data and forecast that have been obtained from internal survey, reports and studies, where appropriate, as well as market research, publicly available information and industry publications. Industry publications, surveys and forecasts generally state that the information they contain has been obtained from sources believed to be reliable, but there can be no assurance as to the accuracy or completeness of such included information. While F&NL has taken reasonable steps to ensure that the information is extracted accurately and in its proper context, F&NL has not independently verified any of the data from third party sources or ascertained the underlying economic assumptions relied upon therein.



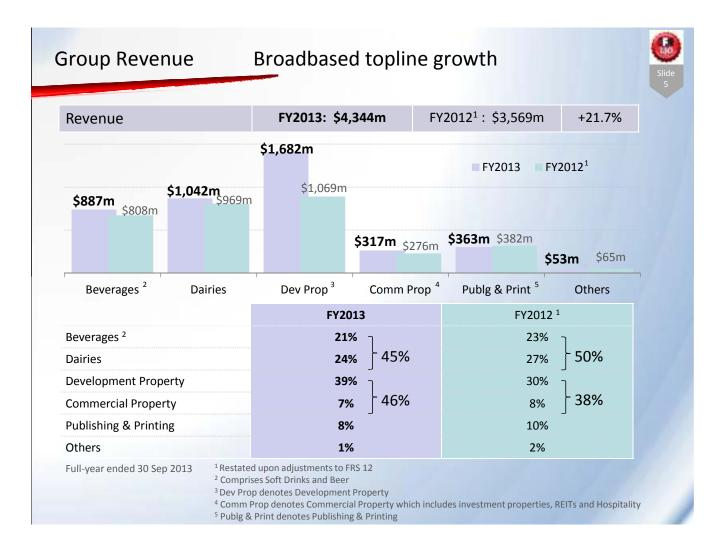
Group Financial highlights

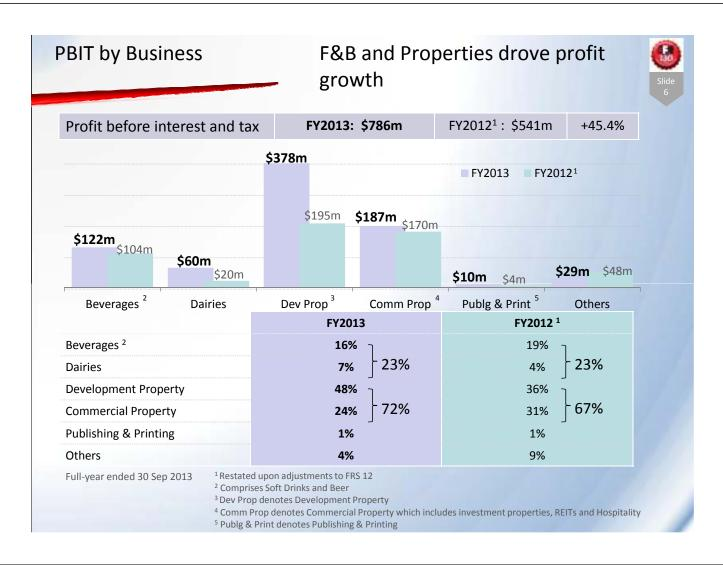


(\$ 'million)	FY2013	FY2012 ¹	Change (%)
Revenue	4,344	3,569	+21.7%
Profit before interest and tax ("PBIT")	786	541	+45.4%
Profit after taxation ^{2,3}	763	761	+0.3%
Attributable profit ^{2,3} - Before fair value adjustment and exceptional items	545	320	+70.3%
 Earnings per share (basic)(cents) ^{2,3} Before fair value adjustment and exceptional items 	37.8	22.5	+68.0%
Dividend per share - Capital reduction (per share)	15.5 cents <i>\$3.28</i>	18.0 cents -	-13.9% nm
NAV per share ⁴	\$5.90	\$5.32	+10.9%

Full-year ended 30 Sep 2013

- $^{\mathrm{1}}$ Restated upon adjustments to FRS 12
- ² Excludes gain on disposal of Discontinued Operations of \$4,752 million
- ³ Excludes Discontinued Operations
- ⁴ Calculated as Net Asset / Total Number of Shares Issued





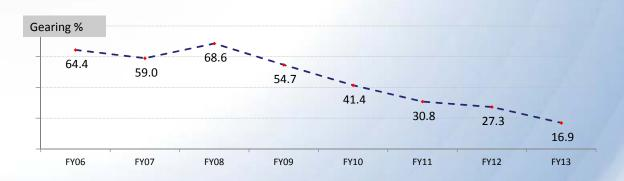
Maintained a strong financial position and focused on prudent balance sheet management



- Gearing down to 16.9%, from 27.3%
- Capital distribution of \$3.28 per share (\$4,728 million) in July 2013

Key	Financial	Ratios

Chg		FY2013	FY2012 ¹
- 3%	Total Assets	\$14,145m	\$14,651m
- 34%	Net debt	\$1,500m	\$2,259m
+ 7%	Total Equity ²	\$8,881m	\$8,266m
	Gearing ³	16.9%	27.3%



Full-year ended 30 Sep 2013

- ¹ Restated upon adjustments to FRS 12
- ² Includes non-controlling interest
- ³ Calculated as Net Debt / Total Equity

